Specification sheet



Two-wire 4 ... 20 mA

Pressure sensor with metallic measuring cell



Application area

The VEGABAR 19 pressure transmitter with ceramic measuring cell can be used universally for measurement of gases, vapours and liquids. The VEGABAR 19 is an economical solution for a multitude of applica-tions in all areas of industry.

Your benefit

- · Low-cost version with very small mounting dimensions
- Universal use thanks to completely welded metallic measuring cell

Function

The heart of the pressure transmitter is the pressure measuring cell transforming the pressure into an electrical signal. This pressure-dependent signal is convereted by the integrated electronics into a standardized output signal.

The metallic measuring cell is completely welded and has a piezoresistive sensor element with internal transmission fluid.



Technical data

Measuring ranges -1 ... +100 bar/-100 ... +10 MPa

(-14.5 ... +1450 psig)

Smallest measuring range 0.4 bar/40 kPa (5 psig)

 $\begin{array}{ll} \mbox{Deviation} & < 0.5 \ \% \\ \mbox{Output signal} & 4 \dots 20 \ \mbox{mA} \end{array}$

Process fitting Thread from G½, ½ NPT Process temperature $-40 \dots +100 \,^{\circ}\text{C} \, (-40 \dots +212 \,^{\circ}\text{F})$ Ambient, storage and $-40 \dots +70 \,^{\circ}\text{C} \, (-40 \dots +140 \,^{\circ}\text{F})$

transport temperature

Operating voltage 12 ... 35 V DC

Protection rating up to IP66/IP67 acc. to EN 60529/IEC 529,

up to Type 6P UL 50

Materials

The wetted parts of the instrument such as process fitting and measuring diaphragm are made of 316L. The process seal is made of Klingersil C-4400.

A complete overview of the available materials and seals can be found on our homepage under "Products" and "Configure & Order".

Housing versions

The housing is equipped with plug connectors acc. to ISO 4400 or $M12 \times 1$.

It is available with protection ratings up to IP66/IP67.

Electronics versions

The instrument has a 4 ... 20 mA signal output.

Approvals

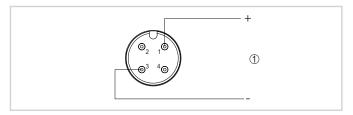
Worldwide approvals are available for VEGA instruments, e.g. for use in hazardous areas, on ships or in hygienic applications.

The technical data in the respective safety instructions are valid for approved instruments (e.g. with Ex approval). In some cases, these data can differ from the data listed herein.

You can find detailed information on the existing approvals with the appropriate product on our homepage.

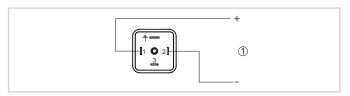


Electrical connection



Wiring plan - two-wire 4 ... 20 mA - M12 x 1 plug

1 Voltage supply and signal output

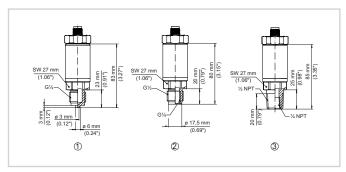


Wiring plan - two-wire 4 \dots 20 mA - plug according to ISO 4400

1 Voltage supply and signal output

You can find details on electrical connection in the instrument operating instructions at www.vega.com/downloads.

Dimensions



Dimensions VEGABAR 19

- 1 Thread G½ (EN 837), manometer connection
- 2 Thread G½, inside G¼ (ISO 228-1)
- 3 Thread ½ NPT, inside ¼ NPT (ASME B1.20.1)

Information

You can find further information on the VEGA product line on our home-page.

In the download section on our homepage you'll find operating instructions, product information, brochures, approval documents, instrument drawings and much, much more.

Software accessories such as the current device software and the appropriate operating software are also available there.

Instrument selection

On our homepage under " *Products*" you can select the suitable measuring principle and instrument for your application.

There you will also find detailed information on the available device versions.

Contact

You can find your personal contact person at VEGA on our homepage under " Contact".