XNX™ Universal Transmitter

Honeywell





A universal transmitter for toxic, oxygen and combustible gas detection compatible with all Honeywell gas sensing technologies

XNX Universal Transmitter





High performance

- Flammable gas detection 0 to 100% LFL/LEL
- Point IR with heated optics provides immunity to poisoning and no hidden faults
- Open-path IR flammable gas detection in LEL-m measurement
- Electrochemical cell offers toxic gas detection in ppm
- IR cell provides CO₂ and combustible gas monitoring
- Robust and reliable operation in explosive areas and harsh environments

Flexible Operation

- 3 versions supports mV (Catalytic Bead and IR Cell), Electrochemical Cell and IR (point and open-path) gas detection
- Multi-Purpose Detector (MPD) with field serviceable mV, Catalytic bead and IR Cell capability
- 4-20mA with HART® as standard
- Multiple communications options include up to 3 relays, MODBUS® and FOUNDATION® H1 Fieldbus (pending)
- Optional local IS port for handheld HART configurator

Easy to Use

- Large, backlit, easy-to-view LCD display offers multisensory indicators (visual icons, colored buttons, text, etc.) to display gas and sensor readings
- User interface supported by 8 selectable languages (English, Spanish, German, Italian, Portuguese, French, Russian, Chinese)
- Self-test and fault indication features
- Non-intrusive, one-man operation
- · Quick calibration with auto-inhibit

Easy to Install

- 3 or 4 wire operation, source, sink or isolated
- Use with conduit or cable installations
- Simple plug-in sensors and replaceable cells
- NEMA 4X IP66 rated for rugged indoor/outdoor use

Cost Effective

- Minimal training required
- One-man operation
- Plug-in sensor replacement
- All necessary accessories included

Applications

- Offshore Oil & Gas production platforms
- Onshore Oil terminals
- Refineries
- Gas Transmission
- Gas Distribution
- LNG terminals
- Gas storage terminals
- Chemical plants
- Petrochemical plants
- Solvent recovery operations

The XNX Universal Transmitter marks a new turn in gas detection from Honeywell Analytics. It supports the widest range of sensors on a common platform and offers a modular choice of inputs and outputs.



Universal Gas Sensing Platform



Bringing together the best solutions in gas detection

Electrochemical

- Proven electrochemical sensing technology
- Surecell™ electrochemical cells are ideal for hot and humid environments
- Long life sensing cells (typical >2 years)
- Patented 'Reflex' sensing element verification diagnostics
- Sensor recognition software auto configures transmitter
- Plug and play factory configured sensors
- Intrinsically safe sensor connection permits hot swap, reducing down time

Catalytic Bead

- Supports Honeywell Analytics 705, 705HT, Sensepoint, Sensepoint HT and MPD sensors
- Fast response to wide range of hydrocarbons and flammables

XNX is designed for flexible integration, simple installation, user friendly operation and straightforward maintenance. It is ideal for use with a range of gas monitoring controllers or industry standard PLCs. Users are assured of being protected in all conditions with Honeywell Analytics gas monitoring solutions.

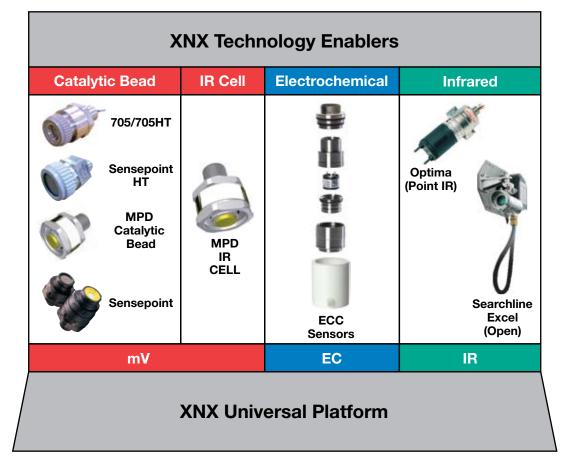
XNX's modular design enables Honeywell Analytics to offer appropriate, cost effective solutions to a wide range of gas detection requirements.

The XNX Universal Transmitter is an excellent choice for those who want a total integrated monitoring and safety solution for an industrial plant.

With the XNX, you are freed from the need to add extra controllers, junction boxes, relays, monitors and other equipment accessories.

Infrared (Open Path IR, Point IR, IR Cell)

- Supports Honeywell Analytics Searchline Excel, Searchpoint Optima Plus
- Failsafe operation
- Fast speed of response
- Reduced routine maintenance
- Immune to catalytic poisons
- Long operating life
- Works in inert atmospheres

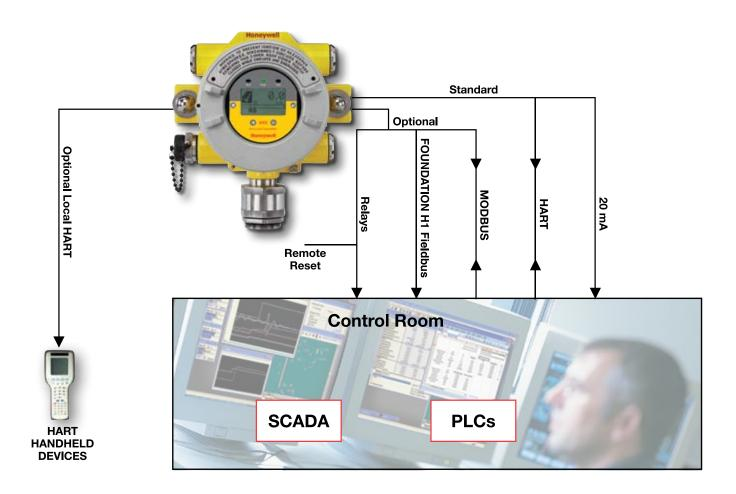


Communications



The XNX's powerful advanced communications module adds increased functionality and flexibility to a gas detection network. Standard HART communications, along with optional Modbus, Foundation Fieldbus (pending) or relays, interface with a PLC and a host of other protocol compatible devices found in industrial applications.

Back-lit, easy-to-read LCD display with icons includes a broad range of language options including English, Spanish, French, Italian, Portuguese, German, Russian and Chinese to meet global requirements.



Installation Details



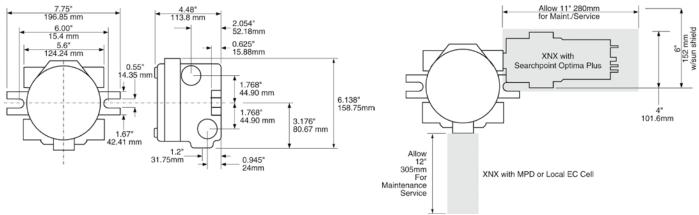




Mechanical

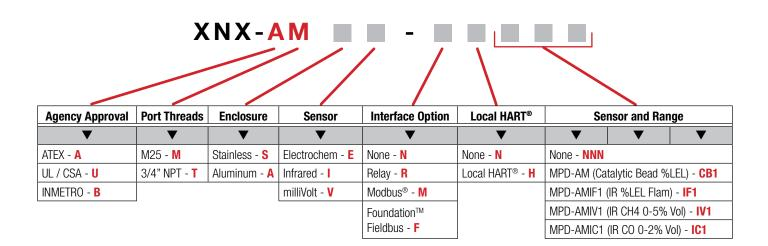
The XNX enclosure is available in a painted stainless steel or aluminum housing with a marine grade coating. Five threaded conduits/cable entries are available in Metric or NPT versions, and ruggedized mounting options provide ultimate installation flexibility. Instrumentation built on various sensing technologies can be attached locally to the transmitter or remotely with the appropriate

accessories. Inside, customer and sensor connections to the unit are designed to protect against dangerous electrical misconnections. With pending approvals to UL, CSA and ATEX requirements for Hazardous Locations, and IP66 rating to protect against dirt/water ingress, the XNX serves the most demanding industrial environments.



Ordering Information

The XNX part numbering system contains all necessary information to convey the product configuration including options. Agency, Port Thread, Enclosure Material, Sensor Personality define the standard unit. Three option fields are used to define optional Relay or Fieldbus interfaces and factory installed local HART®. To order XNX parts, call 800-538-0363.



Technical Summary





XNX Transmitter	11105 11 1 1 1 1 1 1 1 1 1 1 1 1 1 1 1 1				
Material	LM25 Aluminum, painted (SS316 painted optional)				
Cable Entries	5 conduits/cable entries – (2 right, 2 left, 1 bottom) Available in ¾" NPT, or M25				
Termination	Cage Clamp pluggable Terminal Blocks with retaining screws, 0.5 to 2.5mm (12-28 AWG)				
Mounting	Integral cast mounting tabs provide secure mounting to surfaces and channel. Can be mounted to 2 to 6 inch pipe or ceiling with corresponding mounting k (optional)				
User interface	Standard Custom Backlit LCD. 2.5" High Resolution DOT Matrix Display. Discrete Alarm and Status indication. Reliable Non-Intrusive 4 button interface may wand access. Optional HART Handheld with IS Port				
Signal	Standard HART over 3-wire 4-2	20mA (sink or source). Op	otional Modbus over RS-485 and Foundation Fields	bus	
Environmental					
Temperature	-40°C to +65°C / -40°F to +150°F (sensor dependent)				
Humidity	20 to 90% RH non-condensing				
IP Rating	NEMA 4X IP66				
Options					
	Form C and SPDT 3 Relays, 24	0 VAC, 5A (2 Alarm, 1 Fa	ault) (Mutually exclusive with Modbus and Fieldbus	Options)	
Power					
	18V to 32V (24V nominal)				
Power Consumption	· ,				
	XNX used with: electrochemical Infrared (Searchline Excel): 13.2		olt (catalytic bead or IR cell): 6.5 watts; point Infrar	red sensor (Searchpoint Optima): 9.7 watts; open-p	
Hazardous Area Approvals					
,,	UL: Class I, Div 1, Groups B, C, CSA*: Class I, Div 1, Groups B, ATEX*: Ex II 2 G D, EEx [ia] IIC T	C, and D T5 (Tamb -40°			
Performance Approvals					
	UL: UL 913, UL 1203 CSA*: CSA 22.2 No. 152 ATEX*: EX II 2 G D, EEX [ia] IIC T Other Approvals*: GOST, SIL 2,	,	,		
Display Module & User Interf	ace (Standard)				
Display Type	Backlit LCD				
Information Displayed	Base Information: Fault/Alarm and		3	on and calibration	
	Operating Status Indication:		me and Date of all Alarm, Diagnostic, Configuration		
Interface	Magnetic wand with terminal so	crewdriver (supplied each	ı unit)		
4-20mA & HART (Standard S	upply)				
Description	Fully configurable isolated 4-20	mA & HART output mod	ule providing current sink, current source and isola	ated modes of operation. (supports HART 6.0 protoc	
Non-intrusive Interface	Optional local IS port to enable HOT connection of a HART handheld configurator				
Operating Modes	Current sink / Current source /	Isolated current sink /Co	nventional or with HART data		
Output Range	0 to 22mA				
4-20mA Signal Accuracy	+/- 1% FS				
Max loop resistance	600 Ohms at 24Vdc loop suppl	у		DT0 (5 1.6 : :	
Functions Supported via HART	Gas Reading Gas Name and Units of measur 4-20mA signal level General/Device Information Installation Configuration Forcing of 4-20mA output	ement	Detailed Sensor Information Including: Optical Signal Level Dynamic Reserve (Excel Only) Raw reading 24V supply voltage Temperature	RTC (Excel Only) Calibration and Configuration status Detailed Fault and Warning Informatio Fault and Alarm History Zero Calibration	
Local IS HART Port (Optional					
Description		S connections to the XNX	4 transmitter to enable HOT connection of HC275/3	375 HART or equivalent hand held configurator	
Installation	Fitted to one of the cable entries on the XNX transmitter.				

^{*} pending

Technical Summary



Description	Decides the fillings and make also ask to the contract		or of the transmitter Describes O. ODOO		
Description	Provides three fully user configurable relay outputs that can be switched based on the current gas level and/or status of the transmitter. Provides 2 x SPCO alarm and 1 x SPCO fault relays. Single Pole Double Throw SPDT. Option PCB Factory installed in display module.				
Installation	Fitted into housing base either at the factory or in the field by qualified service engineer.				
Rating	Maximum: 240VAC, 5A (non inductive load)	Minimum: 5V, 10mA (non inductive load)			
Electrical Connections	Fault: Common, Normally Open, Normally Closed Alarm 1: Common, Normally Open, Normally Closed Alarm 2: Common, Normally Open, Normally Closed				
Configuration	Default Configurable Options				
	Fault Relay: Normally energized Non latching Signal inhibit as fault	Fault Relay: Normally energized / normally de-energize None Enable/disable	ed		
	Alarm 1 / 2 Relays: Normally de-energized Non latching Alarm rising on gas reading Alarm level 20% and 40% of scale Hysteresis of 2% of scale	A1 / A2 Relays: Normally energized / de-energized Latching / non latching Alarm on rising / falling Alarm level 10% to 90% of full scale			
Re-setting of Latched Relays	Easily accessible interface on display (if used) or via HART interface (local or remote)				
Note	Use of the Relay Module or 'Other' Communications Module (E.g. Foundation Fieldbus) is mutually exclusive. However, relay function may be used in conjunctic with standard communication output i.e. 4-20mA with HART.				
Relay Specific Functions via	Relay status information / Reset of latched conditions / Configuration of relays Forcing of relay state Reset through non intrusive User Interface. Remote Switch closure using Remote Reset input Remotely through HART				
HART Interface			RT		
HART Interface	Reset through non intrusive User Interface. Remote Switch closu		रा		
HART Interface Foundation Fieldbus Module (C	Reset through non intrusive User Interface. Remote Switch closu	ure using Remote Reset input Remotely through HAF			
HART interface Foundation Fieldbus Module (C Description	Reset through non intrusive User Interface. Remote Switch closu Optional)	ure using Remote Reset input Remotely through HAF enables connection of the XNX transmitter to a mul			
	Reset through non intrusive User Interface. Remote Switch closu Optional) Foundation Fieldbus compliant digital communications interface	ure using Remote Reset input Remotely through HAF enables connection of the XNX transmitter to a mul			
HART Interface Foundation Fieldbus Module (C Description Installation	Reset through non intrusive User Interface. Remote Switch closu Optional) Foundation Fieldbus compliant digital communications interface Fitted into housing base either at the factory or in the field by qu	ure using Remote Reset input Remotely through HAF enables connection of the XNX transmitter to a mul			
HART Interface Foundation Fieldbus Module (C Description Installation Connections	Reset through non intrusive User Interface. Remote Switch closus (Interface) Foundation Fieldbus compliant digital communications interface Fitted into housing base either at the factory or in the field by questions. Sig+, Sig- and Screen	ure using Remote Reset input Remotely through HAF enables connection of the XNX transmitter to a mul			
HART Interface Foundation Fieldbus Module (C Description Installation Connections Physical Layer	Reset through non intrusive User Interface. Remote Switch closus (Introduction Fieldbus compliant digital communications interface Fitted into housing base either at the factory or in the field by question Sig+, Sig- and Screen Conforms to IEC 1158-2 and ISA 50.02, 31.25Kbits/s	ure using Remote Reset input Remotely through HAF enables connection of the XNX transmitter to a mul			
HART Interface Foundation Fieldbus Module (C Description Installation Connections Physical Layer Maximum No. of Nodes Functions Supported	Reset through non intrusive User Interface. Remote Switch closus (Pptional) Foundation Fieldbus compliant digital communications interface Fitted into housing base either at the factory or in the field by question of t	enables connection of the XNX transmitter to a mulualified service engineer. Detailed Sensor Information Including: Optical Signal Level Dynamic Reserve (Excel Only) Raw reading 24V supply voltage Temperature RTC (Excel Only)	ti-drop Foundation Fieldbus H1 network. Detailed Fault and Warning Information Fault and Alarm History		
HART Interface Foundation Fieldbus Module (Content of the Content	Reset through non intrusive User Interface. Remote Switch closus (Pptional) Foundation Fieldbus compliant digital communications interface Fitted into housing base either at the factory or in the field by question of t	enables connection of the XNX transmitter to a mulualified service engineer. Detailed Sensor Information Including: Optical Signal Level Dynamic Reserve (Excel Only) Raw reading 24V supply voltage Temperature RTC (Excel Only) Calibration and Configuration status	ti-drop Foundation Fieldbus H1 network. Detailed Fault and Warning Information Fault and Alarm History Zero Calibration		
HART Interface Foundation Fieldbus Module (Continue Connections Physical Layer Maximum No. of Nodes Functions Supported Modbus RTU Module (Optional) Description	Reset through non intrusive User Interface. Remote Switch closus (Potional) Foundation Fieldbus compliant digital communications interface Fitted into housing base either at the factory or in the field by question of t	enables connection of the XNX transmitter to a mulualified service engineer. Detailed Sensor Information Including: Optical Signal Level Dynamic Reserve (Excel Only) Raw reading 24V supply voltage Temperature RTC (Excel Only) Calibration and Configuration status	ti-drop Foundation Fieldbus H1 network. Detailed Fault and Warning Information Fault and Alarm History Zero Calibration		
HART Interface Foundation Fieldbus Module (Connection) Installation Connections Physical Layer Maximum No. of Nodes Functions Supported Modbus RTU Module (Optional) Description Installation	Reset through non intrusive User Interface. Remote Switch closus (Pptional) Foundation Fieldbus compliant digital communications interface Fitted into housing base either at the factory or in the field by question of the	enables connection of the XNX transmitter to a mulualified service engineer. Detailed Sensor Information Including: Optical Signal Level Dynamic Reserve (Excel Only) Raw reading 24V supply voltage Temperature RTC (Excel Only) Calibration and Configuration status	ti-drop Foundation Fieldbus H1 network. Detailed Fault and Warning Information Fault and Alarm History Zero Calibration		
HART Interface Foundation Fieldbus Module (C Description Installation Connections Physical Layer Maximum No. of Nodes	Reset through non intrusive User Interface. Remote Switch closurity Foundation Fieldbus compliant digital communications interface Fitted into housing base either at the factory or in the field by question of the field	enables connection of the XNX transmitter to a mulualified service engineer. Detailed Sensor Information Including: Optical Signal Level Dynamic Reserve (Excel Only) Raw reading 24V supply voltage Temperature RTC (Excel Only) Calibration and Configuration status	ti-drop Foundation Fieldbus H1 network. Detailed Fault and Warning Information Fault and Alarm History Zero Calibration		
HART Interface Foundation Fieldbus Module (Continue of the Connections of the Connection of the Connection of the Connections of the Connections of the Connections of the Connections of the Connection of	Reset through non intrusive User Interface. Remote Switch closur (Pptional) Foundation Fieldbus compliant digital communications interface Fitted into housing base either at the factory or in the field by quality. Sig+, Sig- and Screen Conforms to IEC 1158-2 and ISA 50.02, 31.25Kbits/s 32 Gas Reading Gas Name and Units of measurement Instrument status (OK, warning, fault, over-range) General/Device Information Remote zero and span calibration (detector dependent) The Modbus output module provides an Isolated RS485 output in Fitted into housing base either at the factory or in the field by quality.	enables connection of the XNX transmitter to a mulualified service engineer. Detailed Sensor Information Including: Optical Signal Level Dynamic Reserve (Excel Only) Raw reading 24V supply voltage Temperature RTC (Excel Only) Calibration and Configuration status	ti-drop Foundation Fieldbus H1 network. Detailed Fault and Warning Information Fault and Alarm History Zero Calibration		
HART Interface Foundation Fieldbus Module (Content of the content	Reset through non intrusive User Interface. Remote Switch closurity Potional) Foundation Fieldbus compliant digital communications interface Fitted into housing base either at the factory or in the field by question of	enables connection of the XNX transmitter to a mulualified service engineer. Detailed Sensor Information Including: Optical Signal Level Dynamic Reserve (Excel Only) Raw reading 24V supply voltage Temperature RTC (Excel Only) Calibration and Configuration status	ti-drop Foundation Fieldbus H1 network. Detailed Fault and Warning Information Fault and Alarm History Zero Calibration		

Further information is available upon request.

 $\mathsf{XNX}^{\mathsf{TM}}$ is a registered trademark of Honeywell International.

HART® is a registered trademark of the HART Communication Foundation.

MODBUS® is a registered trademark of Schneider Automation Inc.

Foundation $^{\text{TM}}$ is a trademark of Fieldbus Foundation.

 $^{^{\}star}\, \text{Foundation Fieldbus not available at time of publication. Please call your Honeywell Analytics sales person.}$

Honeywell Analytics Lines of Business







Commercial

Vulcain-brand gas detection from standalone units to fully engineered, multipoint systems, all offering cost-effective regulatory compliance

» Applications: parking structures, chillers, mechanical rooms, office towers, commercial buildings, shopping centers, swimming pools, golf courses, schools and universities, laboratories

Industrial

Renowned Sieger and Manning gas detection systems with advanced electrochemical, infrared and open path sensing technologies

» Applications: oil and gas, cold storage, water/wastewater treatment, chemicals, engine rooms, plastics and fibers, agriculture, printing and light industrial

Portables

Single or multi-gas Lumidor and other premium detectors with compact, lightweight designs ranging from simple alarm only units to advanced, fully configurable and serviceable instruments

» Applications: underground utility and electricity ducts, boiler rooms, post-fire sites, sewers, industrial plants, industrial hygiene, first responder teams, remote fleets





Find out more

www.honeywellanalytics.com

Contact Honeywell Analytics:

Americas

Honeywell Analytics Inc. 405 Barclay Blvd. Lincolnshire, IL 60069 USA

Tel: +1 847 955 8200 Toll free: +1 800 538 0363 Fax: +1 847 955 8210 detectgas@honeywell.com

Technical Services

ha.us.service@honeywell.com

www.honeywell.com

High Tech/Government

A complete portfolio of gas and chemical detection instrumentation including infrared spectroscopy (MST) with no cross interference, to Chemcassette paper-based solutions (MDA Scientific) offering detection down to parts per billion

» Applications: semiconductor manufacturing and nanotechnology, aerospace propulsion and safety, specialty chemicals industry, research laboratories, emergency response

Technical Services

24/7 global network includes post-sales service and Systems Integration teams

- » Emergency call out, service contracts, on/off-site repair, training and commissioning
- » Complete range of spares, consumables and accessories

Europe, Middle East, Africa

Life Safety Distribution AG Wilstrasse 11-U31 CH-8610 Uster Switzerland Tel: +41 (0)44 943 4300

Fax: +41 (0)44 943 4398 gasdetection@honeywell.com

Asia Pacific

Honeywell Analytics Asia Pacific #508, Kolon Science Valley (I) 187-10 Guro-Dong, Guro-Gu Seoul, 152-050 Korea

Tel: +82 (0)2 2025 0307 Fax: +82 (0)2 2025 0329 analytics.ap@honeywell.com

Please Note:

While every effort has been made to ensure accuracy in this publication, no responsibility can be accepted for errors or omissions. Data may change, as well as legislation, and you are strongly advised to obtain copies of the most recently issued regulations, standards, and guidelines. This publication is not intended to form the basis of a contract.

